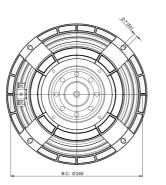
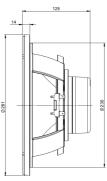


10MBX64 16Ω

LF Drivers - 10.0 Inches







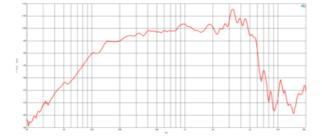
- 700 W continuous program power capacity
- 64 mm (2.5 in) aluminium voice coil
- 65 6000 Hz response
- 100 dB sensitivity
- Neodymium inside slug magnet assembly
- Aluminium demodulating ring allows a very low distortion figure
- Ventilated voice coil gap for reduced power compression

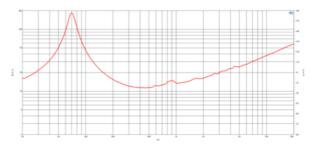


Description

The MBX series mid-bass woofers from B&C Speakers offer acoustic designers a new range of high efficiency, wide bandwidth alternatives that are not currently available in the B&C range. These full-featured transducers incorporate lightweight neodymium motors, inside/outside wound copper clad aluminum wire voice coils, weatherproof impregnated paper cones, and a symmetrical inductance profile. The MBX Series is especially well suited for two-way loudspeaker enclosures.

LF Drivers- 10.0 Inches





SPECIFICATIONS

Nominal Diameter	250 mm (10.0 in)
Nominal Impedance	16 Ω
Minimum Impedance	11.3 Ω
Nominal Power Handling ¹	350 W
Continuous Power Handling ²	700 W
Sensitivity ³	100.0 dB
Frequency Range	65 - 6000 Hz
Voice Coil Diameter	64 mm (2.5 in)
Winding Material	Aluminium
Former Material	Glass Fibre
Winding Depth	12.0 mm (0.47 in)
Magnetic Gap Depth	8.0 mm (0.31 in)
Flux Density	1.25 T

DESIGN

Surround Shape	Double Rol
Cone Shape	Radia
Magnet Material	Neodymium Inside Slug
Spider	Single
Pole Design	T-Pole
Woofer Cone Treatme	nt rproof Impregnated Cone

PARAMETERS⁴

65 Hz
10.2 Ω
0.32
5.8
0.3
$30.0 \text{ dm}^3 (1.06 \text{ ft}^3)$
346.0 cm ² (53.63 in ²)
3.0 %
4.0 mm
5.5 mm
30.0 g
20.5 Txm
0.57 mH
203 Hz

MOUNTING AND SHIPPING INFO

Overall Diameter	261 mm (10.28 in)
Bolt Circle Diameter	245 mm (9.65 in)
Baffle Cutout Diameter	230.0 mm (9.06 in)
Depth	125 mm (4.92 in)
Flange and Gasket Thickn	ess 14 mm (0.55 in)
Air Volume Occupied by Di	river
in voidine occupied by bi	IIVEI
7.11 Volume decapied by Di	1.5 dm ³ (0.05 ft ³)
Net Weight	
	1.5 dm ³ (0.05 ft ³)
Net Weight	1.5 dm ³ (0.05 ft ³) 3.2 kg (7.05 lb)

SERVICE KIT

RCK10MBX6416

- 2 hours test made with continuous pink noise signal within the range Fs-10Fs. Power calculated on rated nominal impedance. Loudspeaker in free air.
 Power on Continuous Program is defined as 3 dB greater than the Nominal rating.
 Applied RMS Voltage is set to 4 V for 16 ohms Nominal Impedance.
 Thiele-Small parameters are measured after a high level 20 Hz sine wave preconditioning test.