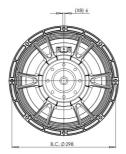
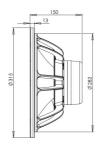


12NDL88 4Ω

LF Drivers - 12.0 Inches



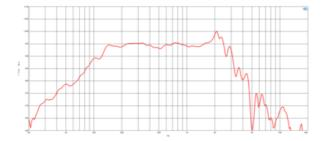


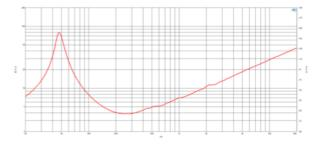


- 1400 W continuous program power capacity
- 88 mm (3.5 in) aluminium voice coil
- 50 3000 Hz response
- 97 dB sensitivity
- Aluminium demodulating ring allows a very low distortion figure
- Double silicone spider with optimized compliance
- Ventilated voice coil gap for reduced power compression



LF Drivers- 12.0 Inches





SPECIFICATIONS

Nominal Diameter	320 mm (12.0 in)
Nominal Impedance	4 Ω
Minimum Impedance	3.8 Ω
Nominal Power Handling ¹	700 W
Continuous Power Handling ²	1400 W
Sensitivity ³	97.0 dB
Frequency Range	50 - 3000 Hz
Voice Coil Diameter	88 mm (3.5 in)
Winding Material	Aluminium
Former Material	Glass Fibre
Winding Depth	21.5 mm (0.85 in)
Magnetic Gap Depth	10.0 mm (0.39 in)
Flux Density	1.15 T

DESIGN

Surround Shape	Triple Roll
Cone Shape	Exponential
Magnet Material	Neodymium Inside Slug
Spider	Double Silicone
Pole Design	T-Pole
Woofer Cone Treatment WI	P Waterproof Front Side
Recommended Enclosur	e 40.0 dm ³ (1.41 ft ³)
Recommended Tuning	65 Hz

PARAMETERS⁴

Resonance Frequency	48 Hz
Re	3.1 Ω
Qes	0.25
Qms	6.8
Qts	0.24
Vas	57.0 dm ³ (2.01 ft ³)
Sd	522.0 cm ² (80.91 in ²)
ηο	2.5 %
Xmax	8.0 mm
Maximum Excursion	11.0 mm
Mms	73.6 g
Bl	16.6 Txm
Le	0.9 mH
EBP	192 Hz

MOUNTING AND SHIPPING INFO

Overall Diameter	315 mm (12.4 in)
Bolt Circle Diameter	298 mm (11.73 in)
Baffle Cutout Diameter	282.0 mm (11.1 in)
Depth	140 mm (5.51 in)
Flange and Gasket Thickne	ess 13 mm (0.51 in)
Air Volume Occupied by Dr	iver 2.5 dm ³ (0.08 ft ³)
	2.5 dili (0.00 it)
Net Weight	4.8 kg (10.58 lb)
Net Weight Shipping Units	
3	4.8 kg (10.58 lb)

SERVICE KIT

RCK12NDL884

- 2 hours test made with continuous pink noise signal within the range Fs-10Fs. Power calculated on rated nominal impedance. Loudspeaker in free air.
 Power on Continuous Program is defined as 3 dB greater than the Nominal rating.
 Applied RMS Voltage is set to 2 V for 4 ohms Nominal Impedance.
 Thiele-Small parameters are measured after a high level 20 Hz sine wave preconditioning test.