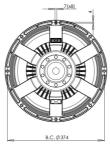
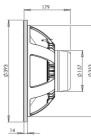


# 15NBX100

# LF Drivers - 15.0 Inches



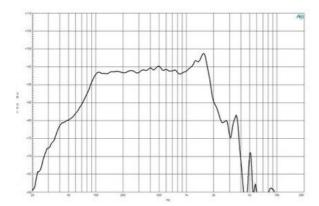


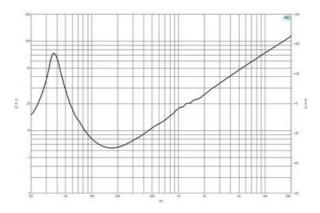


- 2000 W continuous program power capacity
- 100 mm (4 in) copper voice coil
- 35 1500 Hz response
- 97 dB sensitivity
- FEA optimized Neodymium magnet assembly
- Aluminium demodulating ring allows a very low distortion figure
- Double silicone spider with optimized compliance
- Ventilated voice coil gap for reduced power compression



LF Drivers- 15.0 Inches





## SPECIFICATIONS

Nominal Diameter	380 mm (15.0 in)
Nominal Impedance	8 Ω
Minimum Impedance	6.4 Ω
Nominal Power Handling <sup>1</sup>	1000 W
Continuous Power Handling <sup>2</sup>	2000 W
Sensitivity <sup>3</sup>	97.0 dB
Frequency Range	35 - 1500 Hz
Voice Coil Diameter	100 mm (4.0 in)
Winding Material	Copper
Former Material	Glass Fibre
Winding Depth	25.0 mm (1.0 in)
Magnetic Gap Depth	11.0 mm (0.43 in)
Flux Density	1.1 T

## DESIGN

Surround Shape

Cone Shape	Exponential
Magnet Material	Neodymium Ring
Spider	Double Silicone
Pole Design	T-Pole
Woofer Cone Treatment TWP W	/aterproof Both Sides
Recommended Enclosure	114.0 dm <sup>3</sup> (4.0 ft <sup>3</sup> )
Recommended Tuning	35 Hz

## PARAMETERS<sup>4</sup>

Triple Roll

Resonance Frequency	36 Hz
Re	5.1 Ω
Qes	0.31
Qms	4.2
Qts	0.29
Vas	125.0 dm <sup>3</sup> (4.4 ft <sup>3</sup> )
Sd	855.0 cm <sup>2</sup> (132.5 in <sup>2</sup> )
ηο	2.0 %
Xmax	10.0 mm
Maximum Excursion	10.0 mm
Mms	151.0 g
BI	25.0 Txm
Le	2.0 mH
EBP	116 Hz

#### MOUNTING AND SHIPPING INFO

Overall Diameter	393 mm (15.5 in)
Bolt Circle Diameter	374 mm (16.7 in)
Baffle Cutout Diameter	353.0 mm (13.9 in)
Depth	179 mm (7.05 in)
Flange and Gasket Thicknes	SS 14 mm (0.55 in)
Air Volume Occupied by Driv	ver .
	6.0 dm <sup>3</sup> (0.21 ft <sup>3</sup> )
Net Weight	
Net Weight Shipping Units	6.0 dm <sup>3</sup> (0.21 ft <sup>3</sup> )
3	6.0 dm <sup>3</sup> (0.21 ft <sup>3</sup> ) 9.0 kg (19.8 lb)

#### SERVICE KIT

RCK15NBX1008

- 2 hours test made with continuous pink noise signal within the range Fs-10Fs. Power calculated on rated nominal impedance. Loudspeaker in free air.
   Power on Continuous Program is defined as 3 dB greater than the Nominal rating.
   Applied RMS Voltage is set to 2.83 V for 8 ohms Nominal Impedance.
   Thiele-Small parameters are measured after a high level 20 Hz sine wave preconditioning test.