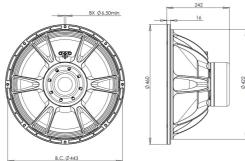


18SW115

LF Drivers - 18.0 Inches





- 3400 W continuous program power capacity
- 116 mm (4.5 in) split winding copper voice coil
- 35 1500 Hz response
- 96 dB sensitivity
- 60 mm peak-to-peak excursion before damage
- Neodymium magnet allows a very high force factor and linear excursion
- Double silicone spider with optimized compliance
- Ventilated voice coil gap for reduced power compression
- Aluminium demodulating ring for very low distortion

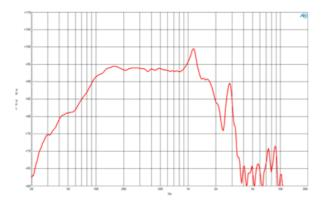


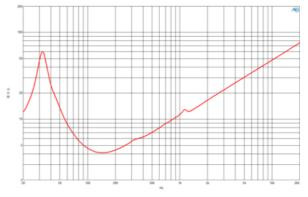
4Ω

B&C Speakers s.p.a.

Via Poggiomoro, 1 - Loc. Vallina, 50012 Bagno a Ripoli (FI) - ITALY - Tel. +39 055 65721 - Fax +39 055 6572312 - mail@bcspeakers.com







PARAMETERS⁴

SPECIFICATIONS

Nominal Diameter	460 mm (18.0 in)
Nominal Impedance	4 Ω
Minimum Impedance	4.1 Ω
Nominal Power Handling ¹	1700 W
Continuous Power Handling ²	3400 W
Sensitivity ³	96.0 dB
Frequency Range	35 - 1500 Hz
Voice Coil Diameter	116 mm (4.5 in)
Winding Material	Copper
Former Material	Glass Fibre
Winding Depth	34.0 mm (1.33 in)
Magnetic Gap Depth	14.0 mm (0.55 in)
Flux Density	1.16 T

DESIGN

Surround Shape	Triple Roll	
Cone Shape	Radial	
Magnet Material	Neodymium Inside Slug	
Spider	Double Silicone	
Pole Design	T-Pole	
Woofer Cone Treatment TWP Waterproof Both Sides		
Recommended Enclosur	re 150.0 dm ³ (5.3 ft ³)	
Recommended Tuning	35 Hz	

RCK18SW1154

Resonance Frequency	34 Hz
Re	3.3 Ω
Qes	0.31
Qms	6.1
Qts	0.3
Vas	149.1 dm ³ (5.27 ft ³)
Sd	1210.0 cm ² (187.6 in ²)
ηo	1.8 %
Xmax	14.0 mm
Maximum Excursion	16.0 mm
Mms	304.0 g
BI	26.0 Txm
Le	1.36 mH
EBP	109 Hz

Overall Diameter	460 mm (18.0 in)
Bolt Circle Diameter	443 mm (17.44 in)
Baffle Cutout Diameter	422.0 mm (16.6 in)
Depth	242 mm (9.5 in)
Flange and Gasket Thickne	ess 16 mm (0.62 in)
Air Volume Occupied by Dr	iver 10.5 dm ³ (0.37 ft ³)
Net Weight	11.9 kg (26.2 lb)
Shipping Units	1
Shipping Weight	13.7 kg (30.2 lb)
Shipping Box	

MOUNTING AND SHIPPING INFO

500x500x300 mm (19.69x19.69x11.81 in)

2 hours test made with continuous pink noise signal within the range Fs-10Fs. Power calculated on rated nominal impedance. Loudspeaker in free air.
2. Power on Continuous Program is defined as 3 dB greater than the Nominal rating.
3. Applied RMS Voltage is set to 2V for 4 ohms Nominal Impedance.
4. Thiele-Small parameters are measured after a high level 20 Hz sine wave preconditioning test.

B&C Speakers s.p.a.

Via Poggiomoro, 1 - Loc. Vallina, 50012 Bagno a Ripoli (FI) - ITALY - Tel. +39 055 65721 - Fax +39 055 6572312 - mail@bcspeakers.com

SERVICE KIT