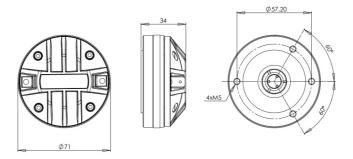


DE120 8Ω

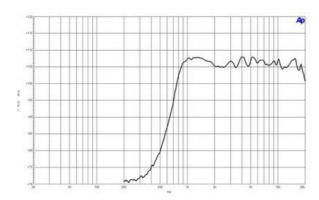
HF Drivers - 1.0 Inches

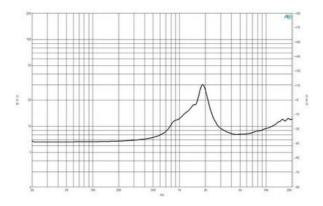




- 40 W continuous program power capacity
- 1" horn throat diameter
- 36 mm (1.4 in) aluminium voice coil
- Mylar diaphragm
- 1500 18000 Hz response
- 106 dB sensitivity

HF Drivers- 1.0 Inches





SPECIFICATIONS¹

Throat Diameter	25 mm (1.0 in)
Nominal Impedance	8 Ω
Minimum Impedance	8.0 Ω
Nominal Power Handling ²	20 W
Continuous Power Handling ³	40 W
Sensitivity ⁴	106.0 dB
Frequency Range	2.0 - 18.0 kHz
Recommended Crossover ⁵	2.0 kHz
Voice Coil Diameter	36 mm (1.4 in)
Winding Material	Aluminium
Inductance	0.14 mH
Diaphragm Material	Mylar
Flux Density	1.9 T
Magnet Material	Neodymium Ring

MOUNTING AND SHIPPING INFO

diameter	mm (2.2 in)
Two M5 holes 180° on 57 m diameter	m (2.2 in)
Overall Diameter	71 mm (2.8 in)
Depth	34 mm (1.34 in)
Net Weight	0.45 kg (1.0 lb)
Shipping Units	8
Shipping Weight	4.25 kg (9.37 lb)
Shipping Box 235x235x165 mm ((9.25x9.25x6.50 in)

REPLACEMENT DIAPHRAGM

MMDDE1208

Driver mounted on B&C ME 45 horn.
2 hour test made with continuous pink noise signal within the range from the recommended crossover frequency to 20 kHz. Power calculated on rated nominal impedance.
3. Power on Continuous Program is defined as 3 dB greater than the Nominal rating.
4. Applied RMS Voltage is set to 2.83 V for 8 ohms Nominal Impedance.
5. 12 dB/oct. or higher slope high-pass filter.