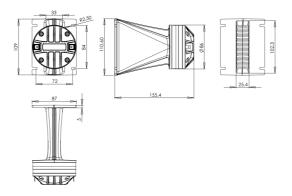


WG400 8Ω

Line Array Sources - 1.0 Inches



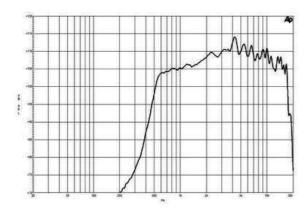


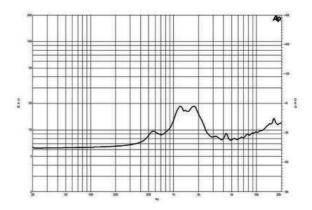
- Line Array optimized Waveguide with DE400 driver
- 140° max horizontal coverage
- 100 W continuous program power capacity
- 44 mm (1.7 in) aluminium voice coil
- Polyimide diaphragm
- 1200 18000 Hz response
- 108.5 dB sensitivity
- Compact Neodymium magnet assembly

Description

Wave guide horn not sold separately - Not available in the USA

Line Array Sources- 1.0 Inches





SPECIFICATIONS

Horizontal Coverage	140 ° Max
Active Radiating Factor	92.5 %
Recommended Crossover ¹	1.5 kHz
Waveguide Material	Cast Aluminium
Nominal Impedance	8 Ω
Minimum Impedance	7.7 Ω
Nominal Power Handling ²	50 W
Continuous Power Handling ³	100 W
Sensitivity ⁴	108.5 dB
Frequency Range ⁵	1.0 - 18.0 kHz
Voice Coil Diameter	44 mm (1.7 in)
Winding Material	Aluminium
Diaphragm Material	Polyimide
Flux Density	1.8 T
Magnet Material	Neodymium Ring

MOUNTING AND SHIPPING INFO

102x25 mm (4x1 in)	
86 mm (3.3 in)	
nm (4.4x3.5x6.1 in)	
1.3 kg (2.9 lb)	
4	
5.8 kg (12.79 lb)	
Shipping Box 265x245x240 mm (10.43x9.65x9.45 in)	
1	

1. 12 dB/oct. Or higher slope high-pass filter.
2. 2 hour test made with continuous pink noise signal (6 dB crest factor) within the range from the recommended crossover frequency to 20 kHz. Power calculated on rated minimum impedance.
3. Power on Continuous Program is defined as 3 dB greater then the Nominal rating.
4. Applied RMS Voltage is set to 2.83 V for 8 ohms Nominal Impedance.
5. Waveguide mounted on 90°x10° bell horn