

4FR40Nd

FULL RANGE FREQUENCY TRANSDUCER
Preliminary Data Sheet

KEY FEATURES

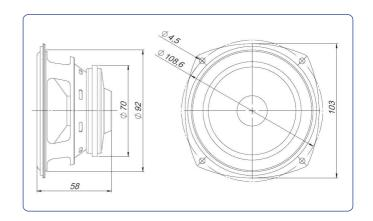
- 4" full-range compact neodymium loudspeaker
- 80 W program power
- Extended response and low distortion
- Paper cone and Santoprene[™] surround
- · Pressed steel basket
- Neodymium magnet
- Ideal for beam-steering application (columns), portable array and compact applications



TECHNICAL SPECIFICATIONS

Nominal diameter	•	100 mm	4 in
Rated impedance			8Ω
Minimum impedance			7,2 Ω
Power capacity*		40) W _{AES}
Program power			80 W
Sensitivity	88 dB	1W / 1m	n @ Z _N
Frequency range		100 - 20.0	000 Hz
Voice coil diameter	20	,3 mm	0,8 in
BI factor		4	1,7 N/A
Moving mass		0,0	045 kg
Voice coil length		7	7,7 mm
Air gap height			4 mm

DIMENSION DRAWINGS



THIELE-SMALL PARAMETERS**

Resonant frequency, f _s	94 Hz
D.C. Voice coil resistance, R _e	6,4 Ω
Mechanical Quality Factor, Q _{ms}	10,8
Electrical Quality Factor, Q _{es}	0,78
Total Quality Factor, Qts	0,73
Equivalent Air Volume to C _{ms} , V _{as}	2,7 l
Mechanical Compliance, C _{ms}	627 μm / N
Mechanical Resistance, R _{ms}	0,25 kg / s
Efficiency, η ₀	0,28 %
Effective Surface Area, S _d	0,0055 m ²
Maximum Displacement, X _{max} ***	3 mm
Displacement Volume, V _d	11 cm ³
Voice Coil Inductance, L _e @ 1 kHz	0,2 mH

MOUNTING INFORMATION

Overall diameter	118,2 mm 108,2 mm	4,65 in 4,26 in
Bolt circle diameter Baffle cutout diameter:	100,2 111111	4,20 111
- Front mount	92 mm	3,62 in
Depth	58 mm	2,28 in
Net weight	0,28 kg	0,62 lb
Shipping weight	0,45 kg	0,99 lb

Notes

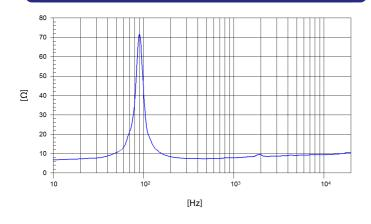
- * The power capacity is determined according to AES2-1984 (r2003) standard. Program power is defined as the transducer's ability to handle normal music program material.
- ** T-S parameters are measured after an exercise period using a preconditioning power test. The measurements are carried out with a velocity-current laser transducer and will reflect the long term parameters (once the loudspeaker has been working for a short period of time).
- *** The X_{max} is calculated as $(L_{VC}$ $H_{ag})/2$ + $(H_{ag}/3,5)$, where L_{VC} is the voice coil length and H_{ag} is the air gap height.



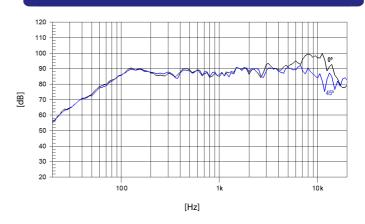
4FR40Nd

FULL RANGE FREQUENCY TRANSDUCER
Preliminary Data Sheet

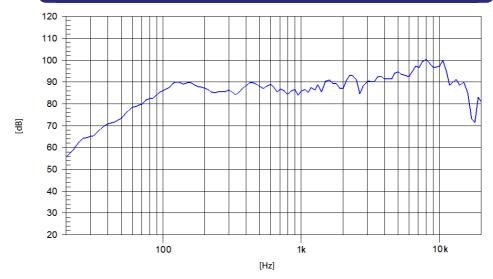
FREE AIR IMPEDANCE CURVE



OFF-AXIS FREQUENCY RESPONSE



FREQUENCY RESPONSE CURVE



Note: On axis frequency response measured with loudspeaker standing on infinite baffle in anechoic chamber, 1W @ 1m