

Mid Frequency Transducer

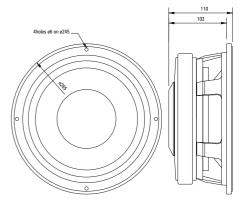


FEATURES

- » Mid frequency 10" cone loudspeaker
- » 800 W program power handling
- » 4" voice coil
- » Ceramic magnetic structure
- » Centre pole piece convection cooling

SPECIFICATIONS

AES RMS (Average) Power Handling[®]: 400 W **Program Power Handling**^P: 800 W **Peak Power Handling**^K: 1600 W 98 dB SPL, 1W/1m Sensitivity: **Nominal Impedance:** 8Ω Nominal Frequency Range: 60 Hz - 5 kHz Voice Coil: Al, edgewound **Voice Coil Diameter:** 102 mm (4 in) Cooling: Pole piece convection Frame: Cast aluminium Spider: Single Diaphragm: Curved Magnetics: Anisotropic Barium Ferrite Flux Density: 11.3 T Input Connection: Push terminals, 4 mm diameter Polarity: Positive voltage to red terminal moves diaphragm forward **Recommended Baffle Cutout Diameter:** 2.36 mm Weight: 9.4 kg (4.3 lbs) Shipping Weight: 10.1 kg (4.6 lbs)



ALL DIMENSIONS IN MILIMETERS



Based on a 2 hour test continuously applying 6 dB crest factor pink noise bandlimited to 50-500 Hz.

^P Conventionally 3 dB higher than the average measure. ^K Corresponds to the signal crests for the test described in ^R.

DESCRIPTION

The D.A.S. 10B is a high efficiency 10" diameter cone loudspeaker with 4" diameter voice coil.

B SERIES

It features centre pole piece convection cooling to provide high power handling and low power compression.

Exclusive curing techniques are utilized to create an indestructible bond between the copper voice coil and its fibre-glass based support.

The computer designed injected aluminium basket supplies rigidity and mechanical grounding.

APPLICATIONS

Mid range. Suitable for high-power systems and mid-high boxes.

Frequency Response

Figure 1 shows the on-axis (black) and 45degree (grey) frequency response at 1 m of a unit flush on a measurement baffle and radiating to an anechoic environment and driven by a 2.83 V swept sine signal.

Impedance

Figure 2 shows impedance with frequency of a unit suspended in free air.

Distortion

Figure 3 shows the Second Harmonic Distortion (grey) and Third Harmonic Distortion (dotted) curves for unit mounted on the measurement baffle and driven at 10% of its power handling.

NOTES. 1. Frequency response: referred to 1 m; low-end obtained through the use of near field techniques; the large measurement baffle provides results akin to mounting the speaker in a diffraction free closed box with internal volume of 320 litres or larger. 2.1n practice, cable and connector impedance need to be added. 3.Harmonic distortion components are not plotted beyond 20 kHz.

Product improvement through research and development is a continuous process at D.A.S. Audio. All specifications subject to change without notice.

THIELE-SMALL PARAMETERS

Small-Signal

 F_s : 59 Hz

 O_{ts} : 0.186

 O_{es} : 0.190

 O_{ms} : 8.147

 η_o : 2.88 %

 V_{as} : 28 litres

 R_e : 5.5 Ω

 S_D : 0.036 m²

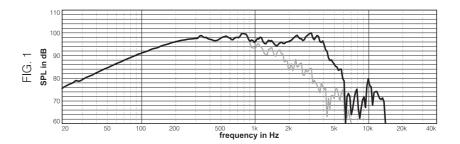
 (Preconditioning : 1 hour, AES power test at -3dB rated power)

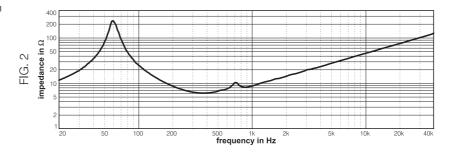
Large-Signal

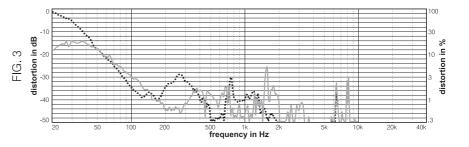
 $\begin{array}{l} \textbf{X}_{max}: \ 4 \ mm \ (0\mbox{-}pk)^{\tiny XM} \\ \textbf{V}_{\textbf{D}}: \ 0.144 \ dm^3 \ (0\mbox{-}pk) \\ \\ \ ^{\tiny XM}_{\text{Calculated as } (H_{vc}\mbox{-}H_{ag})/2\mbox{+}H_{ag}/4} \end{array}$

ADDITIONAL DATA

Effective piston diameter: 214 mm M_{ms} : 49 gr C_{ms} : 150 mm/N Voice coil diameter: 102 mm Voice coil winding depth, H_{vc} : 12 mm Voice coil length: 23.7 m Top plate thickness at voice coil, H_{ag} : 8 mm Displacement limit: 20 mm (pk-pk) Minimum impedance: 6.1 Ω at 367 Hz BL: 22.8 T.m Spider suspension: polycotton Surround suspension: polycotton Voice coil support: GFRP (glass fibre reinforced polymer)







D.A.S. Audio, S.A. C/. Islas Baleares, 24 - 46988 Fuente del Jarro - Valencia, SPAIN Tel. 96 134 0525 - Tel. Intl. +34 96 134 0660 - Fax. 96 134 06607 - Fax. Intl. +34 96 134 06 07 D.A.S. Audio of America, Inc. Sunset Palmetto Park 6816 NW 77th Court, Miami, FL 33166, U.S.A. Tel. 305 436 0521 - Fax. 305 436 0528 http://www.dasaudio.com http://www.dasaudio.com http://www.dasaudio.com