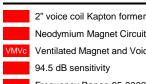
SICA)) loudspeakers R

8 L 2 SL 8Ω 8" | 400 W

Code Z005055



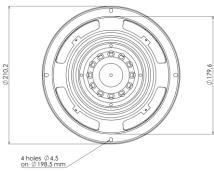
Neodymium Magnet Circuit

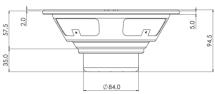
Ventilated Magnet and Voice Coil to reduce Power Compression

- 94.5 dB sensitivity
- Frequency Range 65-3000 Hz



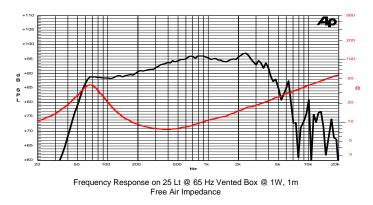
Professional





General Specif	ications		
Nominal Diameter			209 mm (8")
Nominal Impedan	ce		8 Ω
Rated Power AES	(1)		200 W
Continuous Program Power ⁽²⁾			400 W
Sensitivity @ 1W/1m ⁽³⁾			94.5 dB
Voice Coil Diameter			50 mm (2")
Voice Coil Winding Depth			14 mm
Magnetic Gap Depth			8 mm
Flux Density			1.20 T
Magnet Weight			160 g
Net Weight			1.6 kg
Thiele & Small	Parameters (4)		
Re	6.1 Ω	Fs	64.0 Hz
Qms	2.69	Qes	0.36
Qts	0.32	Mms	22.1 g
Cms	280 µm/N	Bxl	12.30 Tm
Vas	18.2	Sd	213.8 cm ²
X max ⁽⁵⁾	+/-3.5 mm	X var ⁽⁶⁾	+/-5.0 mm
η_0	1.28 %	Le (1kHz)	0.85 mH





Constructive Characteristics		
Magnet	Neodymium	
Basket Material	Pressed Sheet Steel	
Voice Coil Winding Material	Copper	
Voice Coil Former Material	Kapton	
Cone Material	Paper	
Cone Treatment	No	
Surround Material	Treated Cloth	
Dust Dome Material	Solid Paper	
Mounting Information		
Overall Diameter	210 mm	
Baffle Cutout Diameter	181 mm	
Mounting Holes	4 holes ø4,5 on ø198,5 mm	
Total Depth	94.5 mm	

(1) Rated Power measured with 2-hour test with pink noise signal, 6dB crest factor, loudspeaker in free air, power calculated on rated Zmin. (2) Power on Continuous Program is defined as 3dB greater than the Rated Power. (3) Calculated by Thiele & Small parameters, for SPL average in box refer to frequency response. (4) Thiele & Small parameters measured with laser system after preconditioning test. (5) Measured with respect to a THD of 10%. (6) Value corresponding to a decay of the Force Factor, or Compliance, or both, equal to the 50% of the small signal value. (7) Drawing dimensions: mm.